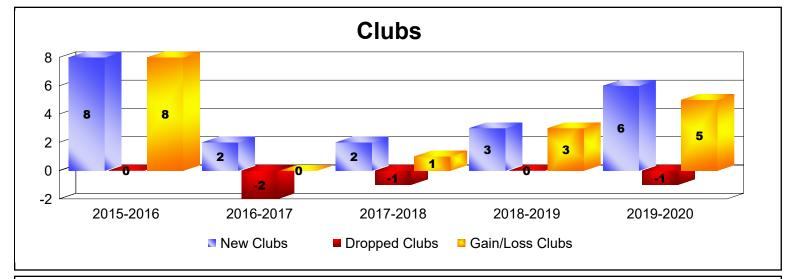
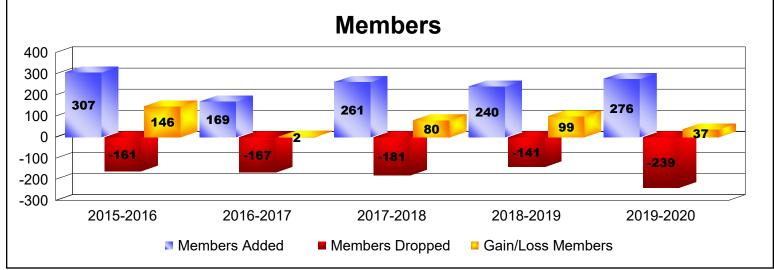
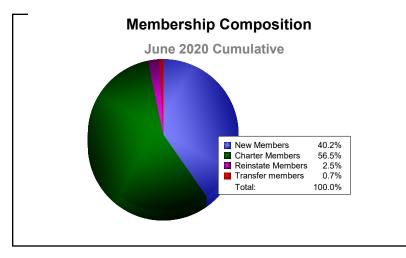
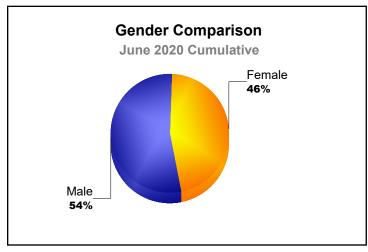
District 124 As of June 2020 Cumulative

Year	New Clubs	Dropped Clubs	Gain/ Loss Clubs	New Members	Charter Members	Reinstate Members	Transfer Members	Total Member Added	Total Members Dropped	Gain/ Loss Members
2015-2016	8	0	8	119	179	6	3	307	-161	146
2016-2017	2	-2	0	118	46	2	3	169	-167	2
2017-2018	2	-1	1	181	75	3	2	261	-181	80
2018-2019	3	0	3	153	83	0	4	240	-141	99
2019-2020	6	-1	5	111	156	7	2	276	-239	37
Average	4	-1	3	136	108	4	3	251	-178	73









MBR0065 Page 1 of 1 7/7/2020 3:39:39AM